

## **PRODUCT DATA SHEET**

CAST IRON CENTRIFUGAL PUMP BIA-FCT150M - 802816

#### PRODUCT DETAILS

The BIANCO FCT150M is a robust cast iron, twin impeller, horizontal end suction centrifugal pump.

Manufactured using high quality materials and components BIANCO FC Series are quiet and reliable offering 'best in class' high performance operation.



#### **APPLICATIONS**

- Ideal for use in small-scale agriculture, horticulture or other limited industrial services
- Wash-down, tank filling, HVAC, circulation, fire supression, pressure boosting.

### **FEATURES**

- 240V single phase TEFC motor with in-built auto reset thermal overload to prevent pump from damage
- 2m H07 power cable with IEC type I Au/NZ 15 amp 3 pin plug
- Excellent motor and hydraulic efficiency
- Electrochemical cataphoresis treatment applied to the pump body for enhanced corrosion resistance

To protect the pump from excessive cycling and to isolate from the effects of water hammer, adding a pressure tank to the system is highly recommneded

## TECHNICAL DATA

RATED POWER (P2)	1.5kW (2.0hp)			
MAX. FLOW [LPM]	160 LPM			
MAX. HEAD [M]	57.5m			
MAX. PRESSURE RATING	8 bar			
FLUID TEMP RANGE	4 - 60 deg C			
MAX. AMBIENT TEMP	40 deg C			
MOTOR RATING	Continuous			
MOTOR INSULATION	Class F			
PUMP BODY	Cast Iron HT200			
MOTOR SHAFT AND IMPELLER	304 grade stainless steel			
MECHANICAL SEAL	Carbon / Ceramic			
O RINGS	Nitrile			

RATED VOLTAGE (V)	1 ph 220 (-6%) to 240V (+6%) 50 hz				
RATED CURRENT (A)	11.5A				
RATED SPEED (RPM)	2800 - 2 pole				
MOTOR TYPE	Asynchronous, TEFC				
IP RATING	I.P. 44				
SUCTION CONNECTION	1 1/2" BSPF				
DISCHARGE CONNECTION	1" BSPF				
AUTOMATIC OPERATION	No - bare pump only				
MOTOR PROTECTION	Auto re-setting thermal overload				
CAPACITOR	45uF 450V =/- 5%				
CARTON DIMENSIONS	445mm L x 255mm W x 300mm H				
GROSS WEIGHT (KG)	28kg				

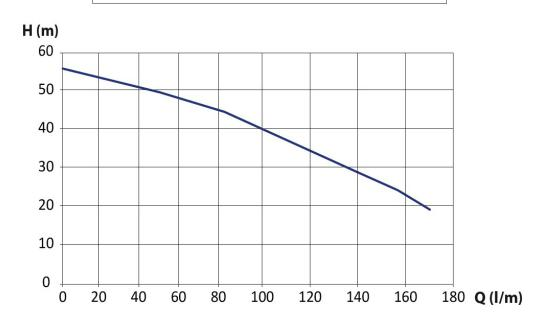




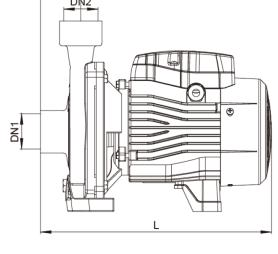
# **PRODUCT DATA SHEET**

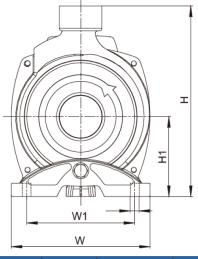
CAST IRON CENTRIFUGAL PUMP BIA-FCT150M - 802816

## CURVE









MODEL	L	W	н	Li	W1	H1	Bolt Hole Ø	DN1	DN2
BIA - FCT150M	400mm	225mm	262mm	80mm	185mm	112mm	10mm	1 1/2" BSPF In	1" BSPF Out

## WARRANTY / CERTIFICATIONS





